Advanced Certification in

Applied Data Science, Machine Learning and IoT






Brochure

Duration: 9 Months (240Hrs)

DS I ML I DL I Al I Generative Al



ABOUT THEIIT GUWAHATI



ABOUTE&ICT ACADEMY, IIT GUWAHATI

Electronics and ICT Academy aims to provide specialized training to the faculties of Engineering, Arts,
Commerce, Science colleges and
Polytechnics institutes by developing short term training programmes on fundamental and advanced topics in IT, Electronics & Communication,
Product Design, Manufacturing. In addition, the Academy conducts specialized customized training programmes and research promotion workshops for corporate sector & educational institutions.



Indian Institute of Technology Guwahati, the sixth member of the IIT fraternity, was established in 1994. The academic programme of IIT Guwahati commenced in 1995. At present the Institute has eleven departments and three inter-disciplinary academic centres covering all the major engineering, science and humanities disciplines, offering BTech, BDes, MA, MDes, MTech, MSc and PhD programmes. Within a short period of time, IIT Guwahati has been able to build up world class infrastructure and a reputation for itself.












ABOUT THE PROGRAM

Most of the technological advancements in the recent times you see around have an element of Data Science, Machine Learning, AI & Generative AI in it. This 9-month Applied Data Science, Machine Learning & IoT course is uniquely designed by E&ICT Academy, IIT Guwahati, and industry leaders, to make you master exactly what the Data Science, Machine Learning & AI jobs market demands. The objective of this certification programe is to perfectly prepare you for the Data Science, Machine Learning & AI job roles you aspire for. You will learn real-world Data Science, Machine Learning, Deep Learning, and AI skills through multiple ML, Deep Learning and AI business projects, transforming you into a sought-after New Age DS, ML & AI Specialist.













WHY IS ML AND IOT IMPORTANT?

Data Science, Machine Learning and IoT is redefining our way of life, enabling machines to do what people once thought only humans could do. It is also revolutionizing the way we do business.

The global ML market is projected to be \$30.6B by 2024, growing annually by 43%.





In terms of revenue, the global DS, ML market is projected to exceed value of US\$ 2.8 Bn by 2030. Companies Will Invest Up to \$1.1 Trillion in IoT by 2023. The Total Economic Impact of IoT Could Range Between \$4 and \$11 Trillion per year by 2025.



Virtual Personal Assistants



Search Engine Result Refining



Social Media Services



Online Fraud Detection



Email Spam and Malware Filtering



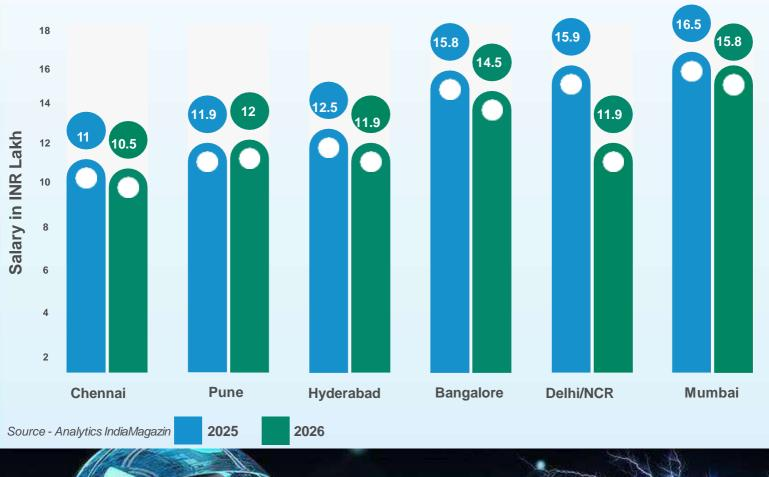
Product
Recommendations





CURRENT TRENDS IN DS,ML-IOT JOB MARKET

As per Gartner, **Data Science Machine Learning and IoT** will create 23 Lakhs job openings by 2025-26 The average annual salary of an DS, ML-IoT Engineer in India is Freshers: Between ₹ 6,99,807-8,91,326 Experienced: Between ₹ 35,00,000 - 50,00,000 (Salary per annum).





ABOUT THE PARTNERSHIP

Advanced Certification In Applied Data Science, Machine Learning & IoT is offered jointly by The IoT Academy and E&ICT Academy, IIT Guwahati to prepare the future workforce in Machine Learning and IoT







Dr. Gaurav TrivediPrincipal Investigator
Associate Professor, IIT Guwahati



He is actively participating many Govt of India's initiative e.g. Atmanirbhar Bharat. One of the major participation is in Semiconductor Production Initiative in India He has also setup an aquaponics project in Guwahati.



Kaushlendra Singh Sisodia

Director, UniConvergeTechnologies



Director at UniConverge Technologies Pvt
Ltd working on (IoT, Al/ML, Industry 4.0,
4G/5G). Partner with E&ICT Academy, IIT
Kanpur for IoT skill development. Employed at
Ericsson, Sweden for 6.5 Years and shifted to
Bangalore to build and support HSPA
team.Complete end to end knowledge of
WCDMA 3G system.





PROGRAM HIGHLIGHTS

This 9-month program is uniquely designed by E&ICTAcademy, IIT Guwahati and industry leaders to help you learn exactly what the job market demands.















Hands-on program and Industry-Grade Capstone Projects



Industry-relevant skills for new age IoT & ML



Designed by leading academic and industry experts along with IIT-Guwahati faculty



PROGRAM BENEFITS



Practical Knowledge

Live instructor-led online classes by industry experts.



Curriculum

Curriculum designed by professors from IITG and industry experts.



Support and Guidance

Lifetime access to our Learning

Management System and Program

Support



Career Guidance and 100%

Placement Support

Complete access to a plethora of our Career
Assistance and Placement Services



Personalised Attention

Dedicated technical and non-technical teams to resolve all your doubts



Doubt Clearing Sessions

24x7 subject matter expert support for your technical/non-technical doubts



Certificate/Credentials

Certificate of Completion from E&ICT Academy, Guwahati.



Immersive Learning

Experience

A unique learning ecosystem to give you an offline-like immersive experience





PROGRAM PEDAGOGY

Learn from one of the best faculty in India through live online sessions. While Academic Professors will help you learn data science concepts, industry experts will impart practical knowledge of data science, machine learning, deep learning, and AI techniques through real-world projects.




TOOLS, LANGUAGES & FRAMEWORKS

	‡‡+ableav	bokeh	matpl﴿tlib	IP[y]:
Jupyter Jupyter	MySQL	NLTK	NumPy	learn
pandas	O PyTorch	TensorFlaw	OpenCV	IOT®
spaCy	Amazon SageMaker	Google Cloud AutoML Vision	Watson	TensorFlow Lite









E&ICT Academy IIT Guwahati



PROGRAM CURRICULUM LEARNING PATH

Data Analytics, Data Science & Visualization with Python

Module-1: Python Basics

- What is Python
- Application of Python
- Why use Python for AI-ML Installation Anaconda/Other Idle
- Python Tokens
- Data Types in Python

- Conditional Statement
- Loops in Python
- Functions in Python
- Advance Functions
- File Handling
- Mini Project

Module-2: Intro to Git & Github and Kaggle

Git and GitHub

kaggle

Module-3: Python NumPy & Pandas

- Introduction to NumPy
- Exploring a NumPy Array
- Indexing & Slicing a NumPy Array
- Manipulating a NumPy Array
- Performing Mathematical & Statistical Functions using NumPy
- Performing Linear Algebra Operations using NumPy

- Introduction to Pandas
- Exploring Pandas Series
- Introduction to Pandas DataFrame
- Importing & Exporting Data
- Implementing basic DataFrame functionalities
- Exploring Descriptive Statistics with Pandas
- Mini Project

Modules-4: R Language Essentials

- Fundamentals of R
- Vectors & control statements
- Functions in R

- Matrices & strings
- Lists & arrays in R
- Data visualization in R

Modules-5: Exploratory Data Analysis (EDA)

- Data Types
- Dispersion & Skewness
- Data imputation
- Data Pre-processing

- Data Cleaning
- Data Manipulation
- Advanced Manipulation
- Mini Project

Module-6: SQL For Data Analytics

- SQL Basic
- SQL Joins
- SQL Aggregations

- Subqueries and Temp Tables
- SQL Data Cleaning
- Window Functions
- Mini Project

Module-7: Data Analysis with Excel

- Key Formulas and Functions, Ranges and Tables
- Data Cleaning Text Functions,
 Dates and Times
- Conditional Formatting, Sorting and Filtering
- Dashboard Creation
- Analysis with Pivot Tables

- Data Analysis in Excel Trends and Patterns
- Data Visualization in Excel Charts and Plots
- Functions in Python
- Advance Functions
- File Handling
- Mini Project

Module-8: Data Visualization with Python

- Why Data Visualization?
- Introduction to Data Visualization
- Libraries & Tools for Data Visualization in Python
- Static Data Visualization Using Seaborn
- Interactive Data Visualization Using Plotly Express
- Interactive Animations & Facet Plots

Module-9: Tableau for Business Intelligence

- Understanding Data
- Creating Your First visualization
- Tableau Calculations
- Formatting Visualizations

- Manipulating Data in Tableau
- Creating Dashboards AND Stories
- Distributing & Publishing Your Visualization
- Mini Project

Module-10: Visual Storytelling using Power BI

- Introduction To Power BI
- Creating Power BI Reports, Auto Filters
- Report Visualization And Properties
- Chart And Map Report Properties
- Hierarchies And Drilldown Reports
- Power Bl Deployment & Cloud
- Improving Power BI Reports And More...
- Mini Project

Capstone Project- 1 in Data Analytics

Applied Maths, Statistics and Probability for ML & Al

Module-1: Mathematics for Machine Learning & Al

- Linear Algebra
- Introduction to Calculus

Multi-variable Calculus

Module-2: Statistics for Machine Learning & Al

- Applications of Statistics
- Introduction to Statistics
- Categories of Data
- Basic Terminologies in Statistics
- Sampling techniques
- Descriptive Statistics
- Measure Used in Descriptive Statistics
- Z-Scores

Module-3: Probability

- What is Probability?
- Rules of probability
- Types of Probability

- Random Variables
- Probability Distribution Functions
- Mini Project

Module-4: Inferential Statistics

- Introduction to Inferential Statistics
- Hypothesis Testing
- Normal Distribution
- P-value
- One-tailed and Two-tailed tests

- One Sample Z test
- One Sample T test
- Independent Sample T test
- Chi-square test
- ANOVA

Capstone Project-2

Machine Learning Specialization

Module-1: Introduction to Machine Learning

- What is Machine Learning?
- Applications of Machine Learning
- Machine Learning in your daily life
- Machine Learning in Retail
- Steps Involved in Machine Learning

Module-2: Regression

- Introduction to Regression
- Linear Regression

- Evaluation Metrics in Regression Models
- Logistic Regression
- Mini Project

Module-3: Supervised Classification

- Why Use Classification?
- Application of Classification Algorithms
- Introduction to Classification
- Types of Classification Algorithms
- Classification: Decision Tree
- Classification: Random Forest
- ML in Banking & Finance Benefits
- Classification: SVM

- Classification: KNN
- Classification: Naïve Bayes
- Evaluating Classification Models
- Model Optimization Techniques
- Model Boosting Techniques
- Introduction to PyCaret
- Dealing with Unbalanced Datasets
- 4 Mini Projects

Capstone Project-3

Module-4: Unsupervised Learning

- What is Unsupervised Learning?
- Application of Unsupervised Learning
- Introduction to Clustering
- Types of Clustering

- Partitioning Methods: K-means, DBSCAN, Spectral
- Hierarchical Methods: Hierarchical
- 2 Mini Projects

Module 5:- Dimension Reduction

- PCA
- Factor Analysis

- LDA
- Mini Project

Module-6: Association Rules Mining

- What are Association Rules?
- Association Rule Parameters

- A-priori Algorithm
- Market Basket Analysis

Module-7: Recommendation System

- What is a Recommendation System?
- Need for a Recommendation System
- Recommendation System Use Cases
- Applications of Recommendation System
- Types of Recommendation Systems
- Collaborative Filtering

- Content Based Filtering
- Matrix Factorization
- Pros and Cons of Collaborative Filtering
- Hybrid Recommender System
- Mini Project

Module-8: Time-series Forecasting

- Introduction to forecasting data
- Properties of Time Series data
- Features of Time Series data
- Markov Processes Overview and Terminologies
- Naive, Average and Moving Average Forecasting
- Exponential Smoothing
- ARIMA Approach
- Mini Project

Module 09 - Machine Learning Model Deployment

- Overview of Machine Learning Models
- Machine Learning System Architecture
- Research Environment

- Packaging, Serving and Deploying the model
- Differential Testing And More...

Capstone Project-4

Deep Learning Specialization & AI

Module-1: Introduction to Deep Learning

- What is Deep Learning
- Curse of Dimensionality
- Machine Learning vs. Deep Learning
- Use Cases of Deep Learning
- Human Brain vs. Neural Network

- What is Perceptron?
- Learning Rate
- Epoch
- Batch Size

Module-2: Tensorflow 2.0 with Tensor Board

- Introduction to Tensorflow 2.x
- Installing Tensorflow 2.x
- Introduction to TensorBoard
- Defining Sequence model layers
- Activation Function
- Layer Types

- Model Compilation
- Model Optimizer
- Model Loss Function
- Model Training
- Digit Classification using Simple Neural Network in Tensorflow 2.x
- Mini Project

Module-3: Computer Vision

- Introduction to Convolutional Neural Networks
- Introduction to images
- Convolution, Pooling, Padding & its mechanisms
- Forward Propagation & Backpropagation for CNNs
- CNN architectures
- AlexNet, VGGNet, InceptionNet & ResNet
- Transfer Learning
- Object Detection

Module-4: Introduction to NLP

- Introduction to NLP
- Libraries & Tools for NLP in Python
- NLTK vs Spacy
- Applications of NLP:

- Chatbot
- Search, Autocorrect and Autocomplete
- Grammar Checker

Module-5: Text Processing Methods

- Bag of Words
- Countvectorizer
- Term Frequency (TF)
- Inverse Document Frequency (IDF)
- Converting text to features and labels
- Multinomial Naive Bayes Classifier
- Leveraging Confusion Matrix Assignment
- Word Embeddings
- Word2Vec
- Mini Project

Module-6: Introduction to Sequence Learning

- What is Sequence Learning
- Application of Sequence Learning
- What is Sequence Model
- Bayesian Network

- Markov Model
- Markov Chain
- Hidden Markov Model
- Viterbi Algorithm

Module-7: RNN vs LSTM

- Recurrent Neural Network
- Architecture of RNN
- Calculation in RNN
- Backpropagation and Loss calculation
- Applications of RNN
- What is LSTM?
- Structure of LSTM
- LSTM architecture
- Mini Project

Capstone Project-5

Module-8: TensorFlow Hub for Object Detection using Faster RCNN

- Introduction to TensorFlow Hub
- Use cases of TensorFlow Hub
- Limitations of CNN in object detection
- Architecture of RCNN

- Applications of RCNN
- Types of RCNN
- Step by step implementation of Faster RCNN

Module-9: Sentiment Analysis

- Sentiment Analysis
- Subjectivity Analysis
- Topic Extraction
- Product Reviews

- Opinion Retrieval and Spam
- Opinion Summarization
- Implementing Sentiment Analysis in Python

Module-10: Reinforcement Learning

- Understanding Reinforcement Learning
- Algorithms associated with RL
- Q-Learning Model
 - Mini Project

Module-11: Introduction to GANs (Generative adversarial networks)

- Introduction to GANs
- Generative Networks
- Adversarial Networks

- How do GANs work?
- O DCGANs Deep Convolution GANs
- Applications of GANs

Capstone Project-6

Generative AI Specialization & ChatGPT, Prompt Engineering, Explainable AI

Module-1: Generative AI Specialization

- Introduction to Generative AI Models
- The Future of Generative AI
- Types of Generative Al Models
- Ethical Considerations in Generative Al Models & ChatGPT
- Popular Generative Al Models
- Benchmarking & Evaluating Models

Module-2: ChatGPT, Prompt Engineering, Explainable Al

- ChatGPT
- Fine-tuning ChatGPT
- Deploying and Scaling ChatGPT
- Maintaining ChatGPT
- Security and Privacy Considerations
- Monitoring and Debugging ChatGPT
- Mini Project

Explainable Al

Prompt Engineering

Advanced Prompt Engineering Techniques

ML & Al with loT

Module 1: IoT Architecture, Protocols and ML

- IoT Architecture
- Signal Acquisition
- Data filtering and Pre-processing
- Inference handling
- Edge vs Cloud functional partitioning
- IoT Protocols

- O HTTP
- MQTT
- CoAP
- 6LoWPAN

Module 2: ML Optimization Techniques

- Performance parameters
- Generic Optimization techniques
- Quantized NNs, and its Case Study: 8-bit Fixed Point Training
- Compression vis Early Exiting, Prediction, and its Case Studies
- Tensorflow Lite

Hands-on:

- Tensorflow Lite
 S-bit Fixed Point Training

Module 3: IoT Cloud Platforms supporting ML & Al

- Why Use Machine Learning (ML) in the Cloud?
- ML Cloud Platforms
- Amazon ML vs Google Cloud AutoML vs IBM Watson
- Overview of AWS SageMaker

- Machine Learning with AWS SageMaker
- Creating an account on AWS
- AWS- IOT Core
- Google Collab
- Build, Train, and Deploy a ML Model

Major Capstone Project





CAPSTONE & LIVE SESSION PROJECTS

The projects and assignments will help you accumulate real-world experience in different industries.







Automotive Industry

Education Industry

Banking Sector







Entertainment Industry

Healthcare Industry

Manufacturing Segment







Retail Industry

Production industry

Finance Sector





CAPSTONE PROJECT

Industry projects will be a part of your Advanced Certification In **Applied Data Science**, **Machine Learning & IoT** to consolidate your learning. Industry projects will ensure you have the real-world experience to start your career in DS, ML-IOT.

- 10+ Essential Tools
- Designed by Industry Experts
- Get Real-world Experience

Auto Image Captioning

Automatic image captioning is widely used by search engines to retrieve and show relevant search results to the users. For example-to categorize personal multimedia collections, for automatic product tagging in online catalogs, and other areas of business and researches. Use CNN and LSTM to create a model that can automatically add captions to the image.

Tools you will be using: OpenCV, Tensorflow 2/ Keras, Numpy, Pandas, Matplotlib



Twitter Sentiment Analysis using Tweepy

Analyzing the tweets helps us in understanding the thoughts and sentiments of people over any popular topic. It helps us to understand what people are thinking about the trend. Here, as a part of this project, you will use Tweepy, Textblob, nltk, and other NLP libraries to analyze the sentiments from the Trending Twitter's tags.

Tools you will be using: Tweepy, Textblob, NLTK





Building a RASA Based Chatbot

Rasa is a framework for developing AI-powered, industrial grade, powerful chatbots. The developers use it to create intent-based chatbots. In this project, we are going to understand some of the most important basic aspects of the Rasa framework and use RASA NLU and RASA CORE to build a conversational chatbot.

Tools you will be using: RASA NLU, RASA Core

Real-Time Age, Emotion and Gender Detection using CNN

Use CNN and OpenCV to create a model which would detect the person's age, emotion, and age in real-time.

Tools you will be using: OpenCV, Tensorflow 2/ Keras, Numpy, Pandas, Matplotlib

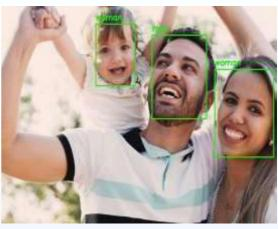


Telecom Churn Prediction

A telecom company wants you to analyze its data, to keep its customers. You will be provided with the 'Telecom Churn' dataset. Use it to create a model to predict which customer will switch to other telecom service providers, based on the relevant customer data.

Tools you will be using: Pandas, Numpy,, Seaborn, Matplotlib, SKLearn





Resort Menu Prediction

Emerald Oyster is affected by the high cost of meals at multiple restaurants within the resort. To resolve this issue, they need a new menu and choices based on the economical condition of the customer. Your task will be to identify the economic class of the customer based on the data collected so that the board can resolve this with proper remodeling.

Tools you will be using: Pandas, SKLearn, Matplotlib, Seaborn, Numpy



Chronic Kidney Disease Prediction

Chronic kidney disease (CKD) is a covert disease. Accurate prediction of CKD progression overtime is necessary for reducing its costs and mortality rates. The dataset is taken over a 2-month period in India. It has 400 rows with 26 features like red blood cells, pedal edema, sugar, etc. Use this to classify whether a patient has chronic kidney disease.

Tools you will be using: Pandas, SKLearn



Gnar Automobiles

Gnar Automobiles engages in the distribution and sale of automobiles and light commercial vehicles. The owner of the Gnar Automobiles deals with a number of distributors across countries in different origins. As every origin sends cars with various specifications. The owner wants to determine the origin of the cars based on the specifications of the cars to further increase business opportunities

Tools you will be using: Pandas, Matplotlib, Numpy, mlxtend

Big Mart - Customer Segmentation

The data scientists at Big Mart have collected 2013 sales data of 1559 products across 10 stores in different cities. Big Mart CEO wants to understand the customer demographics and customer retention (Customer who can converge easily) so that the marketing team can market their products and services by conducting various strategies accordingly.

Tools you will be using: Pandas, scipy, Numpy



Credit Score Prediction

Sydney based Caltech bank plans a new loan scheme for its customers and wants to analyze its customer data to find out how the customer's earning is associated with their credit score. Use clustering methods to find the high credit score clusters of customers. It will summarize the existing loan scheme and help Caltech bank to decide about the new loan scheme.

Tools you will be using: Pandas, scipy, Numpy



810 Excellent

Forecast Air Passenger Traffic

An Airline called Star Air has the data of its passengers across months. The data is classified in date/time and the passengers travelling per month. Build a model to forecast the demand (passenger traffic) in Airplanes. You will learn to use Pandas, Scipy, Numpy with hands-on experience of other tools, features and libraries.

Tools you will be using: Pandas, scipy, Numpy

Housing Price Prediction

The dataset is collected from the 1990 California census containing data of one row per census group. The dataset has various demographics and details captured. Based on this data, we have to create a model using Pandas, Scipy, Numpy that can determine the housing price of the house based on the details provided.

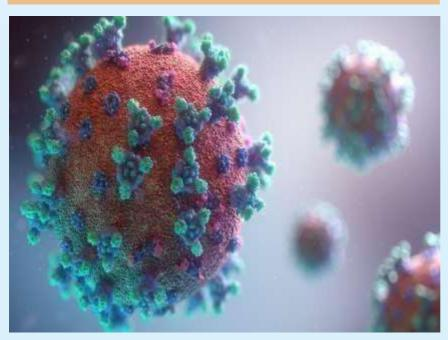
Tools you will be using: Pandas, scipy, Numpy



Smart Surveillance System

A shopping centre needs a surveillance system to detect persons and other items. As a machine learning engineer, you will create a model to detect objects using a pre-trained MaskRCNN model. You will be using OpenCV, Tensorflow 2, Keras, Numpy, Pandas, Matplotlib and others.

Tools you will be using: OpenCV, Tensorflow 2/ Keras, Numpy, Pandas, Matplotlib





Traffic Sign Classification using CNN in Tensorflow 2.0

Detection and recognition of traffic signs are crucial for the development of self- driving cars, which have a direct impact on driving behaviors. You will learn to build a CNN model using OpenCV, TensorFlow2, Keras, Numpy, Pandas, Matplotlib to detect and classify the traffic signals for new self-driving cars.

Tools you will be using: OpenCV, Tensorflow 2/ Keras, Numpy, Pandas, Matplotlib



COVID Analysis in India

COVID-19 pandemic is the greatest global humanitarian challenge the world has faced since World War II. The pandemic has spread widely, and the number of cases is rising daily. The government is working to slow down its spread. Web Scrape the data from the official government website and find various insights by comparing the trend of COVID in India as compared to the world.

Tools you will be using: Prophet, ARIMA, Pandas, SKLearn, pyplot, Seaborn, Matplotlib, beautifulsoup



Analyze & Visualize Employee Attrition

Employee retention is one of the biggest metrics that a company should have in mind when thinking of growth. Employee attrition is caused when the total strength of the company is greatly reduced as more employees leave the company than expected.

Uncover the factors that lead to employee attrition and explore the reasons as to why people are leaving the organization and predict whether an employee will leave the organization or not by creating a Web App using Streamlit that takes inputs from user's online.

Tools you will be using: Sklearn, PyCaret, Streamlit, SHAP, Pandas-Profiling

Analyze & Visualize Video Games Sales

SRS Ltd. is a Korean and video game company headquartered in Seoul. You as a Data Scientist is required to analyze the trend in Global Sales according to the Genres on the Video Games Sales Dataset from 1980 & visualize the change in Net Sales of different publishers from the year 2005 to 2015

Tools you will be using: Plotly Express, Streamlit



ISLANDS AND S

Identify fraudulent credit card transactions

Credit card fraud happens when a fraudster or a thief steals your credit card or the information from that card to make unauthorized purchases in your name or take out cash advances using your account. Credit card companies such as Citibank, HSBC, and American Express need to recognize fraudulent credit card transactions so that customers are not charged for items that they did not purchase.

Tools you will be using: Sklearn, PyCaret, Streamlit, ELI5, Pandas-Profiling

Beer Consumption Prediction

Beer is the most consumed drink in the world. Not without reason, it is perfect for almost every situation, from happy hour to large wedding parties. You will be given a data sample collected in São Paulo, Brazil. Use this to predict the quantity of beer consumption based on the features that contain climate conditions of a given day.

Tools you will be using: Pandas, Seaborn, SKLearn



Industry 4.0

Automation such as split decisons based on real time data.

Tools you will be using:

ETHERNET, Modbus, wifi, ble, arm, nodemcu, rs485, aws, nodered.

Smart Healtcare

Use of technology to device-to-data centric solutions in healthcare

Tools you will be using:ARM,ARDUINO, Bluetooth, Sensors, wifi,
Node Red







Smart Farming

Monitoring crop filed through sensors and automation

Tools you will be using: LoraWan, ARM, Soil sensor, Moisture sensor, Cellular IOT, Temperature and humidity sensor

Smart Grids

Use of smart grids for energy efficiency on a real-time basis.

Tools you will be using: DLMS, LORAwan, Bluetooth, 4g, Arm, node mcu, googlecloud, aws



Predictive Maintenance

To monitor, optimize & maintenance of assets on a real-time basis

Tools you will be using:

Acellerometer, arm,nodemcu, Edge impulse, Neural network, IBM W atson, wifi



Condition Monitoring

Help in reducing damage and maintenance costs with IoT solutions

Tools you will be using: Current sensing, wifi, ble, xbee, lorawan, nodered, aws



Smart Building Automation

Simplifying tasks such as control building, security, temperature etc via devices.

Tools you will be using: Bacnet, Modbus, Ethernet, arm, nodemcu, nod ered, ibm bluemix



Enviroment Monitoring

Remote environment monitoring connected virtually via different devices

Tools you will be using:PM2.5 sensor, air quality sensor, ARM, ble mesh, lorawan, nbiot

Waste management

Reduces fuel consumption while dumping waste in $% \left(1\right) =\left(1\right) \left(1\right)$ the city

Tools you will be using:wifi, nbiot, ph sensor, moisture sensor, gas sensor.



Connected SupplyChain

Easier to track where goods are stored

Tools you will be using: temperature and humidity sensor, accelerometer, Ite, nbiot, gps, gas sensor, pressuresensor

Smart Logistics

Increase in the real-time decision-making process in supply chain management

Tools you will be using: Nbiot, GPS, gas sensor, vibration sensor, ARM, Arduino







100% PLACEMENTS GUARANTEED



Live Career-Oriented Webinars

Live webinar sessions that include curriculum and career services walk through to help learners understand their learning objective and expectations of hiring managers.



Leadership Skill Development Sessions

Recurring training sessions with experts to help learners Develop Interpersonal & Leadership Skills.



1-on-1 Career Mentoring Sessions

One-on-one Career Mentoring sessions on how to develop the right skills and attitude to secure a dream job.





Exhaustive Interview Preparation

Expert tips, sample interview questions, mock interviews with constructive feedback from industry experts to gain handson experience of technical rounds, HR round, and more.

Job SearchAssistance & Job Feeds

Access to multiple job portals to help learners navigate through thousands of jobs including global remotejobs.

Profile Building Assistance

A dedicated Career Coach will provide expert tips on how to create an attractive, relevant resume and LinkedIn profile.





TOP RECRUITERS































Deloitte.

OUR ALUMNI WORKAT























Deloitte.



WHAT'S IN IT FOR YOU

After completing the program, you will receive a Advanced Certification In **Applied Data Science, Machine Learning & IoT**

which will be awarded jointly by E&ICTAcademy, IIT Guwahati. Candidates will be able to explore a wide range of A jobs available globally, like:

Entry-Level:

- IoT Research Engineer
- Data Analyst
- Associate Machine Learning Engineer
- ResearchAnalyst





Mid Level:

- Machine Learning Engineer
- IoT Software Engineer
- Data Scientist
- IoT Product Manager

Senior Level:

- Sr. Data Scientist
- Machine Learning Research Scientist
- Deep Learning Expert
- Chief Internet of Things Officer







PROGRAM FACULTY INDUSTRY EXPERTS

The best of academics and industry experts to give you a robust learning experience. We aim to give you a complete exposure to real-time and relevant industry applications of the concepts learnt.





Prof. Sumit Kalra

Department of CSE

Indian Institute of Technology Jodhpur

Profile



Mr. Kaushlendra Sisodia

Industry Expert/Program Advisor

Director at Uniconverge Technologies, IIT Kanpur Alumnus

Profile



Mr. Sanjay Aggarwal

Data Science with ML Expert

The IoT Academy, IMS BHU Alumni

Profile



Mr. Jitesh Kumar

Embedded Systems and IoT

Senior IoT Engineer and Trainer, The IoT Academy

Profile



PROGRAM INFLUENCER

The best of academics and industry experts to give you a robust learning experience. We aim to give you a complete exposure to real-time and relevant industry applications of the concepts learn.



Mr. Vivek Kumar

20+ Yrs Exp, Entrepreneur, Investor, Cofounder at WelTGlobal AB, Sweden and Rediflex AB, Sweden, IIT-Kanpur Alumnus



Dr. Ashwani Singh

18+ Yrs Exp, Schneider, Ph.D. France Engineering, Innovation Management, IIoT, Industry 4.0



Mr. Rajiv Bajpai

20+ Yrs Exp, Apple (USA), ex-Broadcom, ex-Samsung, IIT-Kanpur Alumnus



Mr. Manbhawan Prasad

20+ Yrs Exp, Product Manager at Microsoft, Ireland EMCC Certified Coach, IIT-Guwahati



Mr. Anil Pandey

20+ Yrs Exp, Director of R&D - Protocol Stack Development at Rohde & Schwarz MTC, UK, IIT-Kanpur Alumnus



Mr. Ashish Shrivastava

16+ Yrs Exp, Senior System Designer, Algorithm and System, LTE/5G Baseband at Ericsson, Sweden



Mr. Tej Pratap Pandey

20+ Yrs Exp,COO at Mobiotics, IIT-Kanpur Alumnus



Mr. Deepak Singhal

20+ Yrs Exp, Enterprise Architect Director at Capgemini, Speaker on Cloud technologies





SECCESS STORIES

The best of academics and industry experts to give you a robust learning experience. We aim to give you a complete exposure to real-time and relevant industry applications of the concepts learnt.



Sunita Devi Arya Placed at



Obtaining information from these industry insiders allows you to decipher the game's hidden codes, which will ensure your victory. The IoT Academy exceeded my expectations and assisted me in obtaining my dream job at IKEA.



Ravi Teja Placed at



Every part of the training was well-organized and provided just what I required. The professors were excellent, the mentors were helpful, and the course was well-designed to meet all of the student's needs.



Srividhya HK Placed at



The IoT Academy assisted me in correctly channelling my energy, revising what I had learnt in college, and learning new things! Also, the industry training, which assisted me in getting a job at a reputed company.



G Shravan Kumar Reddy Placed at



I wanted to improve my knowledge of Al and Machine Learning so that I could keep up with the newest trends and technology. IoT Academy is the name I've chosen for myself. The IoT Academy Support staff and mentors were great help. "Highly recommended for people interested in learning about Al and Machine Learning."





CERTIFICATION

Upon successfully completing this program, you'll earn **Advanced Certification In Applied Data Science, Machine Learning & IoT** that is co-branded by **E&ICT Academy, IIT Guwahati** as the Knowledge Partner.

This certificate will testify to your skills as an expert in **Applied Data Science**, **Machine Learning & IoT**.

Sample Certificate







PROGRAM ELIGIBILITY CRITERIA

Those wishing to enrol in the Advanced Certification In Applied Data Science, Machine Learning & IoT By E&ICT Academy IIT Guwahati will be required to apply for admission.

For admission to the Advanced Certification In Applied Data Science, Machine Learning & IoT, candidates should have:

- Any Undergraduate Degree holder like BCA, B.Tech, B.E, B.Com etc with an average of 50% or higher marks.
- Basic understanding of programming concepts and mathematics. For candidates who do not know
 Python, we offer a free pre-program tutorial.
- Working Professionals with 2+ years of experience are preferred to apply for this program.







APPLICATION PROCESS

The application process consists of four simple steps. An offer of admission will be made to the selected candidates and accepted by the candidates upon payment of the admission fee.

1



⁹ Online Application Form

Apply by filling a simple online application form You will be required to provide personal, educational, and professional details. Once we receive your details, our Admission Head will reach out to take your candidature further.

2



Interview Process

Go through a screening call with the Admission Director's office who will gauge your passion and eligibility for the program.

3



Scholarship & Offer Letter

Apply for the scholarship (not mandatory) and take the test. An offer letter will be rolled out to the selected candidates

4



Admission & Batch Allotment

Complete the admission and make a quick block payment formality with assistance from our loan partners, you will be given course credentials and your learning journey will begin!



Program Information:

Advanced Certification In Applied Data Science, Machine Learning & IoT

By E&ICT Academy, IIT Guwahati









Follow us on:

















